

Life Cycle Assessment and Life Cycle Costing complementary tools for taking informed decisions

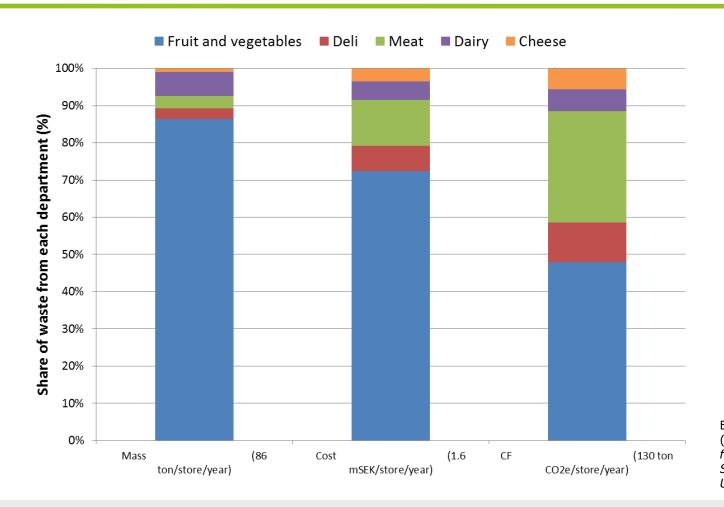
Karin Östergren, RISE Agrifood and Bioscience, Sweden

5/18/2017





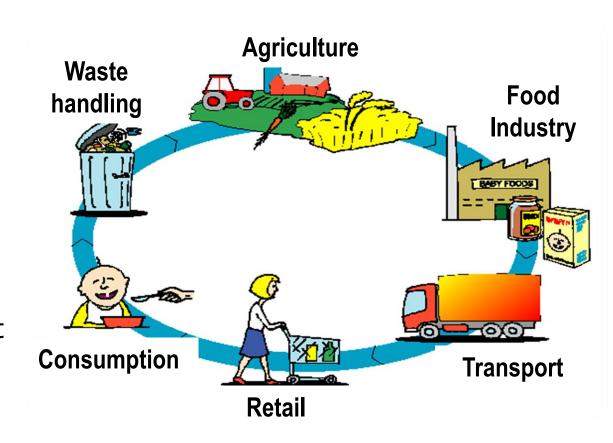
Waste of perishable products in a Swedish supermarket using different basis



Eriksson, Mattias (2015). Supermarket food waste., PhD Thesis, Swedish Agricultural Univeristy, Uppsala

Life Cycle Assessment and Environmental Life Cycle Costing

- LCA: environmental impacts from cradle to grave
- E-LCC: all costs (real money flows) associated with the life cycle of a product



Methodological issues to be streamlined for side flows

What to include exactly?

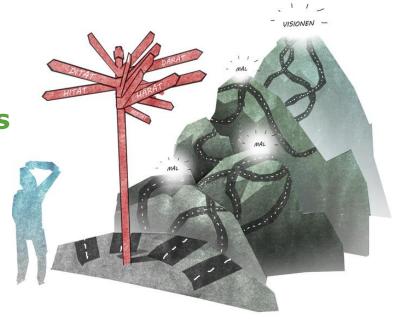
Backpack?

Substituting product/process?

Market effects?

Investments

Taxes

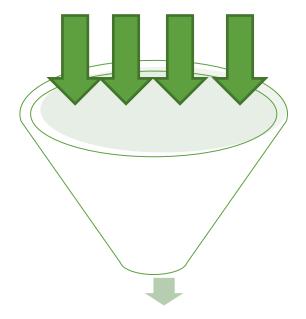


Our task in REFRESH

Background

- Stakeholders are seeking alternatives for handling surplus food and side flows
- Need for consistent and simple sciencebased tools supporting decision making
- ..that are based on current science and relevant frameworks and standards

LCA, E-LCC, WFD, FUSIONS



RECOMMENDATIONS FOR SCOPING E-LCC AND LCA FOR SIDE FLOWS

Benefits from our work

- Easier to compare results having a streamlined approach
- Base for simplified guidance models for food producers innovators
- Promote
 environmentally
 sustainable and
 economically
 feasible solutions
 for valorising side
 flows

REFRESH approach 1. Two distinct situations are considered

- Driving product PEF recommendations
- Side-flow
 - the less the better

REFRESH approach 2.The REFRESH Situations (RS)

RS1:Prevention of a side flow

Prevention or reduction of a flow

RS2: Side flow valorisation

 The side flow has some value for the generator

RS3: Valorisation as a part of waste management

 No value for the generator, but the receiver generates something being marketable.

RS4 End of life

No value for generator nor receiver

For each RS

- Functional Unit
- System boundaries
- Allocation rules

Two situations:

- Foot print study (RS2-RS4)
- Intervention study

The practitioner's perspective of the REFRESH work

- No need to master all frameworks
- Comparable results
- Serve as a base for a robust simplified tool allowing innovators to include both the environmental dimension and the cost dimension in their decision taking in a robust way
- Provide worked out full LCA and LCC on selected cases demonstrating the full potential of the method developed
- LCA to look at the impact of changes in large flow of selected products

Guidance documents that can be downloaded from REFRESH website:

- Generic Strategy LCA and LCC
- Methodology for evaluating life cycle costs (LCC) of food waste
- Methodology for evaluating environmental sustainability



Questions?

Fell free to contact REFRESH LCA and LCC team:

- Karin Östergren and Jennifer Davis, RISE Agrifood and Bioscience Sweden
- Fabio De Menna and Matteo Vittuari, University of Bologna, Italy
- Nicole Unger, University of Natural Resources and Life Sciences, Vienna, Austria;
- Marion Loubiere, Deloitte Sustainability, France.

http://eu-refresh.org/

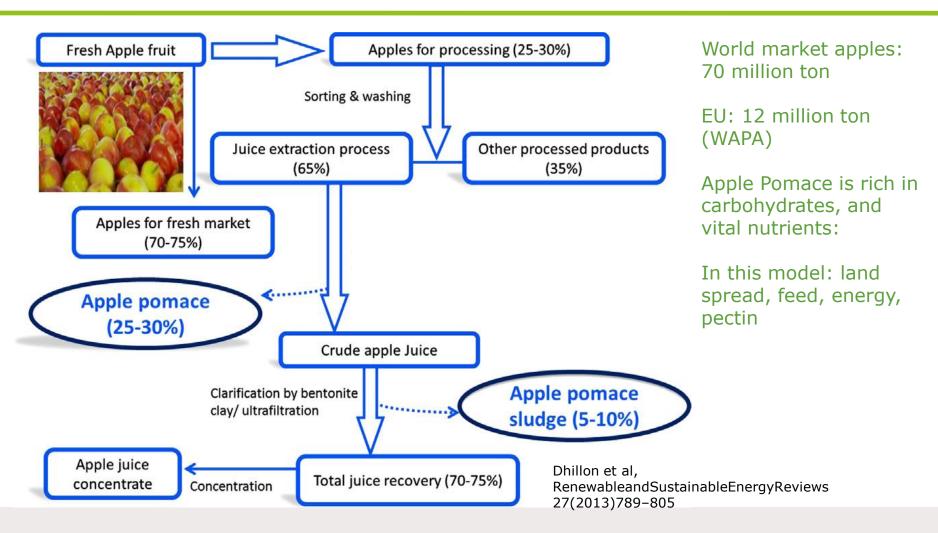
Simplified Excel Model

- Educating tool on current valorisation options of side flows that cannot be prevented.
- Aimed to give a hint on hot-spots for different valorisation routes and pin-point important information needed.
- The model <u>compares two different</u> scenarios (current and future) and provides the anticipated <u>change</u> in impacts (GWP) /costs from a system perspective.

Simplified Excel Model

- The pre-set model is based on a European averages but possible to make changes
- Choice of side flows are based on recommendations by experts/stakeholders within in REFRESH on the criteria: cannot be prevented, large volumes, high valorisation potential
- The choice of open for consultation. A link to a survey will be sent out after the conference to collect your inputs.

Apple Pomace



Round the table discussions

- Demonstration of the current set-up of the simplified excel tool for apple pomace
- Discussion (small groups, 5 min. + all)
 - Layout in general
 - Level of detail (more, less or OK)
 - In which situations would you find the model useful?
- Prioritized side flows (all)
 - Any side flow that you think is of particular interest? Which and why?